Forecasting of Chaotic Time Series Using RBF Neural Networks Optimized By Genetic Algorithms

Mohammed Awad

Faculty of Engineering and Information Technology, Arab American University, Palestine

Abstract: Time series forecasting is an important tool, which is used to support the areas of planning for both individual and organizational decisions. This problem consists of forecasting future data based on past and/or present data. This paper deals with the problem of time series forecasting from a given set of input/output data. We present a hybrid approach for time series forecasting using Radial Basis Functions Neural Network (RBFNs) and Genetic Algorithms (GA). GAs technique proposed to optimize centers c and width r of RBFN, the weights w of RBFNs optimized used traditional algorithm. This method uses an adaptive process of optimizing the RBFN parameters depending on GAs, which improve the nomogenize during the process. This proposed hybrid approach improves the forecasting performance of the time zeries. The performance of the proposed method evaluated on examples of short-term mackey-glass time series. The resists show that forecasting by RBFNs parameters is optimized using GAs to achieve better root mean square error than a corithms that optimize RBFNs parameters found by traditional algorithms.

Keywords: Time series forecasting, RBF neural networks, Genetic Algorithms, Lybrid Approach.

Received March 17, 2015; accepte 1 October 7, 2015

1. Introduction

Forecasting is not an easy task in any scientific field, it is not an end in itself, but part of a complex decisionmaking process, therefore it is advisable to expose forecasting techniques in the context of real situations where apply [6]. This field is widely used in many aspects of our lives and increasingly playing an important role in almost all fields of science and engineering [7]. Time series forecasting, or time series prediction, takes an existing series of dat to predict future values. A time series is a set of values that can be considered as a set of certain observations taken along the system time; the goal is to bove or model existing data series to enable furre unknown data values to be forecasted accurate, based on previous and present values. Basicany, ime series forecasting can be considered as a midelling problem. The first step is establishing a maj ping between inputs/outputs. Usually, the mapping is nonlinear and chaotic. After such a mapping is set up, future values are forecasted based on past and current observations [20, 33].

Several methods have been proposed for forecasting time series, such as ARIMA methodology [9, 20]. Methods depend on computational intelligence, such as immune systems [23]. More advanced method of Soft computing solutions using Neural Networks (NNs) and Support Vector Machines (SVM) and fuzzy logic techniques [13, 14, 29]. Another method is performed by combining genetic algorithms with any of the previous soft computing methods [24].

NNs model are often used for its incredible ability to forecast neglinear systems [32]. Radial Basis Function Neural Networks (RBFNs) are one of the most popular topologies of NNs, RBFNs has best approximation and better general performance. This computational model has proved its importance in solving problems such as function approximation, classification or nonlinear time series prediction [22]. Basically an output of a RBFN provides a weighted sum as responses of each neuron in the RBFN. The Radial Basis Function (RBF) output has local characteristics and is given in terms of a center and a width. So the goal when designing a RBFN is to determine the center and width characterizing of each RBF and weight for each. However, there is no clear rule to optimize these parameters; these parameters determine the success of the training in RBFN. GAs is successfully used to optimize RBFN parameters, because of their extensive global optimization capability. Genetic Algorithms (Gas) have been more and more used in designing RBFN in various ways: Optimization of network topology, selecting a topology of a RBFN as the number of neurons; optimization of RBFN parameters. The process of combining GAs and RBFNs is shown in Figure 1.

The typical RBFNs design algorithm has two phases. In the first one, the centers and the width of the RBFs are determined, while in the second stage their weights are calculated. One important way to determine the centers and width is clustering techniques [25]. The second by calculating the weights using traditional algorithms, such as LMS, SVD, OLS [12, 15, 30]. In most of the methods that used GAs, an individual

represents complete RBFN parameters, where GAs operators by a random process to optimize the topology and all parameters of RBFN [8, 17]. RBFNs are feed forward neural networks, which have the property of universal approximation and received little attention to optimize the individual parameters using GAs [17]. RBFNs are characterized by a transfer function in the hidden unit layer having radial symmetry with respect to a center [4].

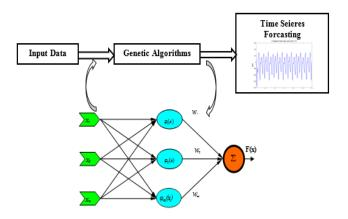


Figure 1. Combining GAs and RBFN for time Series Forecasting.

The basic architecture of RBFNs is a 3-laye, network illustrated as in Figure 1. The input layer with n nodes, unique hidden layer with m RBFs and the output layer in the case of prediction has only one node. The RBFs m hidden layer activation offers a symmetrical radial $\varphi_i = \mathbb{R}^n \to \mathbb{R}$, which can take different forms. The most common form is the given by a Gaussian function using the following expression:

$$\phi(\vec{x}, \vec{c}, r) = \exp\left(\frac{\|\vec{x} - \vec{c}\|}{r}\right) \tag{1}$$

Where $\varphi = \{\varphi_i : i = 1,...,m\}$ are the REFs, λ_i is the input data, $\vec{c} \in \mathbb{R}^n$ is the center of the RBF φ , and $r \in R$ is the width of RBF. The output of the RBFNs is given by the following expression:

$$F(\vec{x}, j, w) = \sum_{i=1}^{m} j(\vec{x}).w_i$$
 (2)

Where wi is the associate weights for every RBF.

Different methods exist of combining GAs and RBFN. However, most existing approaches work with typical GAs where an individual represents a complete RBFN parameter (center c, radii r and weights w) and number of RBF in the hidden layer. In the literature, the most existing approaches work with typical evolutionary methods where an individual represents a complete RBFN, this will produce problems with high computational cost and premature convergence to local minima. Hybrid evolutionary algorithms are used to automatically build a (RBF-NN) for rainfall forecasting. It uses Particle Swarm Optimization (PSO)

into the GA for determining the parameters of radial basis function neural networks (number of neurons, their respective centers and radii) [31], in [27] Evolutionary Radial Basis Function algorithms (EvRBF) are used to automatically build a RBF NN that solves currency exchange rate forecasting problem. In [34] the author use GAs adopting the real coding, crossover probability and mutation probability was applied to optimize the parameters of the RBFN. In [19] research proposes a method which is RBFN hybrid with a PSO algorithm (RBF-PSO) applied on two well-known benchmark dataset Mackey-Glass Time Series (MGTS) [19]. In [3] for time series prediction, a new efficient method of clustering of the centers of RBFNN; this method uses the error of each cluster produced by real output of the RBFNN trying to concentrate more clusters in those input regions where the prediction error is bigger. In [2] the author uses new efficient approach of optimizing the position of the nother wavelet of the WNN to forecast time series; it uses the real output of WNN to move the position of wavelet single function, cooperative neuroevolutionary methods used to employ two problem decomposition nethods for training Elman recurrent neural networks or chaotic time series problems [10]. Paper [5] in roduces a new hybrid learning algorithm based in a Imperialist Competitive Algorithm (ICA) for maining the antecedent part and Least Square Estination (LSE) method for optimizing the conclusion part of ANFIS. In [11] the author use particle swarm optimization algorithm to search the optimal parameters of the model. In [1] the author develops a hybrid method based on a Local Linear Neuro-Fuzzy Model (LLNF) and Optimized Singular Spectrum Analysis (OSSA), termed OSSA-LLNF. Paper [21] presents a new hybrid evolutionary algorithm for determining both architecture and parameters of RBFNNs, generates a new architecture applying Particle Swarm Optimization (PSO) is used to determine the training parameters efficiently.

In this paper, a proposed approach of combining GAs and RBFN is presented based on different way of optimizing the topology of RBFNs and its parameters (centres c, width r). RBFN weights w calculated by Orthogonal Least Squares (OLS) [12]. The initialization of the population in GAs depends on k-means clustering [18] to initialize the RBF centers and K-Nearest Neighbors technique (k-nn) to initialize RBF width [30]. Each individual is an entire set of chromosomes cooperate to constitute

RBFNs. In the proposed approach, we use the incremental method to determine the number of RBF depending on the data test error that the system produces.

The organization of the rest of this paper is as follows: Section 2 presents an overview of the proposed time series forecasting method. Section 3 presents in detail the proposed method of combining

GA and RBFN for time series forecasting. Then, Section 4 shows some results that confirm the performance of the proposed method. Some conclusions will be presented in Section 5

2. Proposed Time Series Forecasting Method

Forecasting future values of the time series depends on previous values and the present value of the time series, these values are used as input to the model, $x_{t+h} = F_h(x_t, ..., x_{t-t}) + \varepsilon_h$, where x_{t+h} is the forecasting forward steps h with respect to time t, F_h is the modelling function between the previous and future values. t_w is the input data of the function F, \mathcal{E}_h the modelling error. One challenge in time series forecasting is long term time Series forecasting, which in general is more complex than short-term time series forecasting. In this work, we use Mackey-Glass time series to test the performance of the proposed method. The series is a chaotic time series, making it an ideal representation of the nonlinear oscillations of many physiological processes [34]. A hybrid GAs with minor changes in the population initialization and robust method of crossover and mutation proposed to optimize the topology and parameters of RBFN. In this method, each individual in the population represents a basis function and the entire population is responsible for the final solution. The process begins with an initial population generated using an efficient clustering algorithm to initialize the RBF centers, the Ynn technique, used for the initialization of the RBF vide orthogonal least squares (OLS) to directly op in ze he weights of the RBFN. Root Mean Squeed Error (RMSE) used as fitness function to evaluate the each chromosome in the population. The minimum cost chromosome will be selected for the heat generation, each individual cooperate to achieve the final solution, and also compete for survival. If the work of an individual is not good that individual will be eliminated. Where pic1 genetic operators like crossover and mutation applied to produce a new population. The man steps of the proposed Hybrid Methodology are presented in the following pseudocode:

Begin

Step 1. Initialize population of RBFs parameters $\{c[k-c]\}$ (k-clustering algorithm), $r[K-nn]\}$;

Step 2. Initialize RBFs weights w Using OLS.

Step 3. Evaluate each individual of RBFs.

Step 4. Select the best individual of RBFs.

Step 5. Applying operators on selected individuals of RRFs

Step 6. Select the best RBFs.

Step 7. If satisfied stop condition \rightarrow stop

Else

Step 8. Increment the number of RBFs +1. Step 9. Return to step 1.

End

3. Hybrid Methodology for Time Series Forecasting

GAs is a search or an optimization algorithm, which invented, based on genetics and evolution. GAs improves the performance of RBFNs by selecting the best-input features, by optimizing of RBFN parameters (centers, width and number of RBF in hidden layers, weights). The objective of using GAs is to provide a methodology for earch allowing to find a dynamic RBFN mode that maximizes the time series forecasting by optimizing the RBFN parameters and topology. Gos works with a population chromosomes, which are elements of a search space of higher di pensionality, its chromosomes are a string of float numbers, which represent the architecture of a RIFN sing a direct encoding. It can be seen as an array of genes, several genes constitute where each ne takes a value according to a domain. The manipulation of these genes will allow us to make combination to find new RBFN architectures. The initial opulation of individuals, which have digit string as the chromosome, is generated using fast traditional algorithms. The fittest, which is a measure he improvement of the forecasting process, is calculated for each individual. Selection criteria are used to select the best chromosomes to the next generation depends on fitness value, to avoid falling into local minima still possible to find a suitable combination that minimizes the mistake; this also helped using efficient methods of crossover and mutation. Fitness function applies again on the selected chromosomes to select the best one. Comparing this selected chromosome with the threshold value, which enable each individual to be enhanced, by transforming parent's chromosomes into offspring's ones. This evolutionary process is repeated until it is accomplished with a stop condition, so at the end you have the best individual found by the GA, which has the highest adaptability, meaning the smallest error encountered. The next subsections explain the methodology of the proposed method.

3.1. Initializing RBFs on Population

The operation of determining the initial RBFs is simple. Neurons were randomly placed on the chromosome set samples. RBFs number is specified as a parameter (the size of the population, m). The center of each RBF, c_i , is initialized using efficient clustering method, k-Means Clustering, with k equal number of RBF used in the initialization. Assigning each input data point to the nearest clusters depends on Euclidean

distance the process performed by the following pseudocode:

Begin

Initialize RBFi, i = 1,...,k, to k random x For all xt in input data X

 $Vi \leftarrow 1 \text{ if } || x - RBFi || = minj || x - RBFj ||$

Vi \leftarrow 0 otherwise

For all mi, i = 1,...,k

RBFi ← sum over t (Vi x) / sum over t (Vi)

End

The width, r_i , is initialized using K- nearest neighbour (Knn), this technique fixes the width of each RBF on a value equal to the mean Euclidean distance between the k nearest centers of RBF.

$$r_{j} = \frac{1}{p} \sum_{p} \left\| C_{j} - C_{p} \right\| \tag{3}$$

It means that each gene is constituted by a real vector representing a center and a real value representing its radii. Chromosomes have a variable length, which defined as follows:

$$\left[\left\{c_{1n}, r_{1n}\right\}, \left\{c_{2n}, r_{2n}\right\}, ..., \left\{c_{in}, r_{in}\right\}\right]$$
 (4)

Finally, the weights, w_{ij} , are initialized with zero value and during the RBFN parameter optimization by GAs the proposed method uses OLS. OLS is a method used to solve systems of linear equations. It is an iterative technique that selects in each iteration column of activation matrix φ , which is the largest contributor $\iota \iota$ decreasing the model error. This method transforms the matrix columns \vec{z}_i of the activation matrix G in a set of orthogonal vectors \vec{u}_j , according to the onlying

expression:

$$G = U O \tag{5}$$

G = U QWhere U is the matrix of columns \vec{a} , and Q is an upper triangular matrix with ones on the liagonal. With the substitution of these parameters into equation (2), the optimized RBF weights vn' be calculated using the following equation

$$\vec{w}_{ij} = U.Q.F(\vec{\mathbf{x}}, \mathbf{\varphi}, \mathbf{w}) = U\vec{H}$$
 (6)

Where $\vec{H} = Q \vec{v}$.

3.2. Evaluate each RBFs.

GA uses the objective functions of each RBFN as information to guide the search. The traditional training plan, either gradient descent algorithm or Least Square Method, not only have a slow convergence rate, but also was very likely to fall into local minimum points. An evaluation mechanism is required to calculate the value of the fitness in each chromosome. For this purpose, the proposed method use a fitness function is

the error between the target output and the current output. (Fitness = error). In this paper, the fitness function we are going to use is the so-called RMSE.

$$RMSE = \sqrt{\frac{\sum_{i=1}^{600} (T_i - F(\vec{x}, \varphi, w))^2}{600}}$$
 (7)

Where T_i is the objective output of RBFN, $F(\vec{x}, \varphi, w)$ is the real output after optimization process, n is the number of input data.

3.3. Select the Best RBFs.

The selection of the RBFs to produce the consecutive generation is an important step in GAs. The probable selection individuals argument depending on the evaluation function (itness) of the individuals that presents the PMSE etween the objective output and actual output RBFN, where the best individuals have more possibility to be selected for the next generation. There are different techniques for selecting individuals such as: roulette of selection, stochastic un versa' sampling, linear rank, exponential rank, geometric ranking tournament, and truncation. The encorent method of the most common selection process ass gns a probability of selection p_i to every individuar i based on its value of fitness. A chance series of numbers N are generated and compared against the accumulated probability C_i equal the sum of P_i from j equal 1 to i of the population. The appropriate individual j is selected and copied in the new population if $C_{i-1} < U(0,1) \le C_i$. In the proposed method, we use the normalized geometric ranking method; the evaluation function of the geometric method plans the solution with a partially ordered set. This method have the minimization and the negative reaction of the geometric method of classification, it assigns Pi based on the line of solution I when all the solutions are classified. The normalized geometric ranking method of definite classification probability Pi for every individual is defined as:

$$P_i = q^+ (1 - q)^{r - 1} \tag{8}$$

Where q is the probability of selecting the best individual, r is the line of the individual, where 1 is the best.

$$q = \frac{q}{1 - (1 - q)^{P}} \tag{9}$$

Where *P* is the size of the population. The normalized geometric ranking method selects only the best RBFN for the next generation, which increases the speed of convergence.

3.4. GAs operators on selected RBFs.

Crossover and the mutation operations provide the basic mechanism of search in GAs. The operators produce new solutions for the next generation of population based on solutions that exist from the population.

3.4.1. Crossover the best 2 RBFs

The crossover provides the basic mechanism of search in GAs, this operation creates new chromosome based on the selected chromosomes from the population. The proposed method uses real number coding, therefore, the corresponding intersection operation can be realized uniform chance number inside the interval |U(a,b)|, is the largest integer $r \le x$. The center and width are modified with a probability inversely proportional to the number of features in the problem. The equation that presents the uniform mutation is:

$$\vec{x_i} = \begin{cases} \lfloor U(a_i, b_i) \rfloor & \text{if } i = j \\ x_i & \text{otherwise} \end{cases}$$
 (12)

	RBF_1			RBF_2			RBF ₃			RBF ₄			RBF ₅		
$ ilde{X}$	$c_{_{1X}}$	r_{1X}	W_{1X}	$c_{_{2X}}$	r_{2X}	W_{2X}	$c_{_{3X}}$	r_{3X}	w_{2X}	$c_{_{4X}}$	r_{4X}	X	c_{5X}	r_{5X}	W_{5X}
								•							
$ ilde{Y}$	$c_{_{1Y}}$	r_{1Y}	W_{1Y}	$c_{_{2Y}}$	r_{2Y}	W_{2Y}	$c_{_{3Y}}$	r_{3Y}	$w_{_{2Y}}$	$c_{_{4Y}}$	r_{4Y}	W_{4Y}	$c_{\scriptscriptstyle 5Y}$	r_{5Y}	W_{5Y}
								•		()					
cross(X,Y)	$c_{_{1X}}$	r_{1X}	W_{1X}	$c_{_{4Y}}$	r_{4Y}	W_{4Y}	$c_{_{3X}}$	r_{3X}	W	$c_{_{4_{\lambda}}}$	r_{4X}	$W_{_{4X}}$	$c_{_{5X}}$	r_{5X}	W_{5X}
										,					_
cross(Y, X)	$c_{_{1Y}}$	r_{1Y}	W_{1Y}	$c_{_{2Y}}$	r_{2Y}	w_{2Y}	c_{3Y}	r_{3Y}	w_{2Y}	$c_{_{2X}}$	r_{2X}	W_{2X}	c_{5Y}	r_{5Y}	W_{5Y}

by arithmetic crossover; it is the cross of two RB's parameters in the chromosomes and produces two new RBF parameters in the chromosome. Arithmetical crossover is defined as a linear combination of two individuals to generate two linear combinations of the parents (two new individuals). If parent₁ \tilde{X} and parent₂ \tilde{Y} are the parents with best fitness value in the population, the function returns the child's as in the following equations:

$$cross(X,Y) = \alpha \tilde{X} + (1-\alpha)\tilde{Y}$$

$$cross(Y,X) = (1-\alpha)\tilde{X} + \alpha\tilde{Y}$$
(11)

$$cross(Y, X) = (1 - \alpha)X + \alpha Y \tag{11}$$

Where \tilde{X} and \tilde{Y} are the probability random value dimensional m (RBFs), α is probability random value between [0, 1]. Appling these equations on the selected chromosomes of RBFs parameters, we can present the process of the arithmetic crossover as shown in Figure 2 of 5 RBFs.

3.4.2. Mutation the best RBFs

The mutation process, helping the GAs mechanism preventing the search process to stack in local minima, mutation uses the current population to find the best individuals. It is also an important part in recovering the genetic information lost during the crossover operations. It changes to an individual to produce a new solution. We can find many methods of mutation. In the proposed method, we use the process of uniform mutation that changes one of the parameters of the RBF parent. The uniform mutation randomly changes the center and width of one RBF j and makes it equal to a

Figure 2. The arithmetic crossover of the best two chromosomes \tilde{X}, \tilde{Y} . is the cross of two RBFs Where a_i and b_i are down and top level, for every variable A Figure 3 present the process of mutation appears between the parameters of the RBFs of 5

> After applying GAs operators appear new RBFs and there are compared with their parents to determine which have a better performance in the RBFN. The best RBFs will be chosen to be part of the new population.

3.5. Stop Condition

Parameters evolve from generation to generation selecting and reproducing parents until reaching the stop criterion. The most used criterion to stop the iterative process of GAs is pre-defined maximum generation number or if the fitness value of the current population does reach the fitness threshold. Selected chromosome with best fitness values in the current population survive and move to next population, the rest chromosomes of the next population are generated depends on some selected traditional algorithms. This process of restart GAs operation helps the proposed method not to stack in a local minimum and explore different search places. In this proposed method we use the two types; the maximum number of generations, and specified threshold, which means that the process stops if one of the two types is reached. The stop condition of the GAs process presented by the following formula:

$$Stop_{c} = \left| B_{Fc} - B_{Fp} \right| \le \varepsilon \text{ or } Stop_{c} \le \theta$$

$$(13)$$

		RBF_1			RBF_2			RBF_3			RBF_4			RBF ₅		
	cross(X,Y)	$c_{_{1X}}$	r_{1X}	W_{1X}	C_{2X}	r_{2X}	W_{2X}	$c_{_{3X}}$	r_{3X}	W_{2X}	C_{4X}	r_{4X}	$W_{_{4X}}$	c_{5X}	r_{5X}	W_{5X}
_																
	x_i	c_{1X}	r_{5X}	w_{1X}	$c_{_{4X}}$	r_{4Y}	W_{4Y}	$c_{_{3X}}$	r_{3X}	W_{2X}	C_{2X}	r_{4X}	$W_{_{4X}}$	c_{5X}	r_{1X}	W_{5X}

Figure 3. The uniform mutation of the best chromosomes x_i .

Where B_{Fc} is the best fitness value in the current population, B_{Fp} is the best fitness value in the previous population, ε is the maximum number of generations, and Θ is the minimum fitness threshold.

4. Time Series Forecasting Examples

To prove the forecasting efficiency of the proposed method that produces future values based on historical information; mackey-glass time series has been considered as a benchmark to compare the ability of generalization different methods due to its chaotic nature. Mackey-Glass is an artificial series widely used in the field of time series forecasting. It has special interesting characteristics. It is a series chaotic, which is defined by differential delay equation. RBFN which uses GAs to optimize its parameters was used to forecast points of the time series Mackey-Glass in short term case generated with the following expression:

$$\frac{ds(t)}{dt} = \alpha \cdot \frac{s(t-\tau)}{1+s^{10}(t-\tau)} - \beta s(t)$$
 (14)

where x(t) is the value of the time series at time t. The time series was constructed with parameter values and $\beta = 0.1$. Here, initial conditions used in our test bench are set as s(0) = 1.2 and s(t) = 0 when 0, doing $\tau = 17$. The total number of samples used in this experiment is 1200 of the mackey-glast time series as shown in Figure 4. The training is performed on 600 samples Figure 5 and the other 0.00 camples are used for testing the generalization at ility of the proposed approach Figure 6. The proposed approach is simulated using MATLAB 7.1 under Windows XP with i3-330M Processor, 4GB DDR memory. We attempt to forecast a short-term prediction of the proposed method.

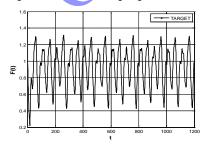


Figure 4. Mackey- Glass time series (1200 samples).

Parameters and initial value have been used as initial population generated using 250 chromosomes each chromosome divide in RBFs depends on the number of

RBF in the hidden layer in each GA cycle. The number of RBFs (Neurons) increase depends on the output GA cycle and the stop condition. The crossover rate is 0.75 and the mutation rate is 0.075. The maximum generation numbers are 500.

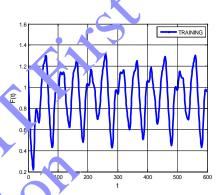


Figure M. skey- Glass time series (600 training samples).

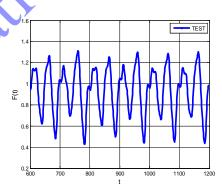


Figure 6. Mackey- Glass time series (600 testing samples).

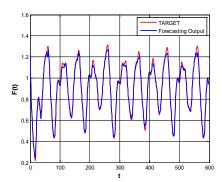


Figure 7. Forecasting with 20 RBFs.

Table 1. Forecasting Result of RMSE based on different methods step 6 (600 test data).

Approach	m	RMSE _{test}					
Back-Prop NN	-	0.02					
RBFNs Structure	12 RBF	0.003					
Rojas. 2000. [28]	$4 \times 4 \times 5 \times 5$	0.006					
Gonzalez. 2001. [16]	16	0.004 ± 0.0002					
Rivas. 2003. [26]	16	0.005 ± 0.0003					
Awad. 2009. [3]	16	0.003 ± 0.0006					
Awad. 2010. [2]	16	0.0014 ± 0.0004					
Chandra. 2012. [10]	13	0.0094 ± 0.0005					
Behmanesh. 2014. [5]	20	0.0011					
Chen. 2014. [11]	3 for each cell	0.0093					
Abdollahzade. 2015. [1]	14	0.0017					
	4	0.0183 ± 0.0210					
	7	0.0072 ± 0.0012					
Proposed Approach	10	0.0035 ± 0.0004					
	13	0.0019 ± 0.0007					
	16	0.0011 ± 0.0004					

In Table 1, the RMSE results obtained for short-term Mackey Glass time series. As it can be observed in applying the Hybrid enhanced approach that combine GAs and RBFNs achieve better forecasting result. Among the results obtained by the proposed approach we note that there is an improvement in RMSE compare with other methods already mentioned, with less number of RBFs used, which mean less comparity of the RBFNs and less time of execution.

From Figure 7, it is clear that the RBFN is del based on GAs can be more accurate in forecasting Mackey Glass time series. The forecasting data curve and the objective data curve are approximately futing; there is a good degree of improvement in the forecasting accuracy, which approximately equal 1.2%.

It can be seen from the result analysing that the proposed approach which depends on initializing the RBFN parameters in the nitial population of GAs and optimize weights using OLS, avoid stuck in local minima, it converges easily and improves forecasting performance. Actual values and the forecast values of the 600 samples presented in Figure 7 and the forecasting Error is presented in Figure 8. Although at some data samples, the hybrid RBFN and GAs produce more reasonable forecasting than other traditional methods, although the Mackey Glass parameters have high sensitivity.

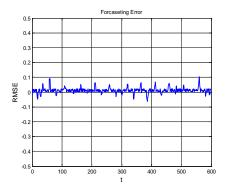


Figure 8. Forecasting RMSE with 20 RBFs.

The experiments demonstrate that only a small number of RBFs are needed for a given time series forecasting problem with better accuracy. This is because the GAs models provide more efficient center c position and radius value r. Moreover, the initial parameters of the GAs are not randomly generated, which in the parameter optimization process more effective, this produce best convergence and avoid the stack in local minima. Predicting the Mackey Glas time series using the proposed hybrid method produce, can be seen as a process of decreasing the noise in a time lenes as shown in Figure 7.

5. Conclusions

In this paper, we proposed a hybrid approach depends on combining RBFNs and GAs used for forecasting the chaotic time series. For the purpose traditional GA has been modified to find the optimal topology and parameters of RBFN depends to given time series. This proposed approach optimizing the RBFs parameters using a modified GAs search strategy, which based on efficient technique of initialization the RBFNs parameters in the population chromosomes. The proposed approach used OLS to optimize the RBFN weights; the initialization of the centres depends on a classical algorithm of clustering and the width depends on k-nn algorithm. By using this process, RBFs in the population is cooperating to achieve a final solution and competing for survival, maintained to avoid stuck in local minimums, easily and improved forecasting converge performance. The behaviour of each basis function within the network is measured based on RMSE between the objective output and the real forecasting output. We have also concluded that the used of GAs process increment RBF in each GAs cycle, which means that we can find the minimum number of RBF that satisfied forecasting application, which means best RBFN topology for the specified forecasting problems. The proposed approach has been evaluated using short term Mackey Glass time series and the results obtained are comparable to those of the best and newest methods used for the same purpose

References

- [1] Abdollahzade, M., Miranian, A., Hassani, H., & Iranmanesh, H., "A new hybrid enhanced local linear neuro-fuzzy model based on the optimized singular spectrum analysis and its application for nonlinear and chaotic time series forecasting," *Information Sciences*, vol. 295, pp. 107-125, 2015.
- [2] Awad, M., "Chaotic time series prediction using wavelet neural network," *Journal of Artificial Intelligence: Theory and Application*, vol. 1, no. 3, pp. 73-80, 2010.
- [3] Awad, M., Pomares, H., Ruiz, I. R., Salameh, O., Hamdon, M., "Prediction of Time Series Using RBF Neural Networks: A New Approach of Clustering," *International Arab Journal of information Technology*, vol. 6, No. 6, pp.138-143, 2009.
- [4] Awad. M., "Optimization of Radial Basis Function Neural Networks Parameters using Genetic Algorithms: Applied on Function Approximation," *International Journal of Computer Science and Security*, vol. 4, no. 3, pp. 295-307, 2010.
- [5] Behmanesh, M., Mohammadi, M., & Naeini, S., "Chaotic Time Series Prediction using Improved ANFIS with Imperialist Competitive Learning Algorithm," *International Journal of Soft Computing and Engineering*, vol. 4, no. 4, pp. 25-33. 2014.
- [6] Box, G. E. P., Jenkins, G. M. & Reinsel, G. C. *Time Series Analysis: Forecasting and Convol*, John Wiley & Sons, Inc., New York, 2008
- [7] Brockwell, P. J., Davis, R. A., In roa ictive to Time Series and Forecasting, Sprin, er-Verlag, New York, 2002.
- [8] Buchtala, O., Klimek, M., & Sick, B., "Evolutionary optimization of radial basis function classifiers for data maxing applications," *Systems, Man, and Cyber netics, IEEE Trans.*, vol. 35, no. 5, pp. 928–947, 2005.
- [9] Castro, J. R., Castro, D., Melin, P., Mendoza, O., Rodríguez-Di z, A. "An interval type-2 fuzzy neural network for chaotic time series prediction with cross-validation and akaike test". *Soft Computing for Intelligent Control and Mobile Robotics*, vol. 318, pp. 269–285, 2011.
- [10] Chandra, R., & Zhang, M., "Cooperative Coevolution of Elman Recurrent Neural Networks for Chaotic Time Series Prediction," *Neurocomputing*, vol. 86, pp.116-123, 2012.
- [11] Chen, D., Wang, J., Zou, F., Yuan, W., & Hou, W., "Time series prediction with improved neuro-endocrine model," *Neural Computing and Applications*, vol. 24, no. 6, pp. 1465–1475, 2014.
- [12] Chen, S., Cowan, C. F., & Grant, P. M., "Orthogonal least squares learning algorithm for

- radial basis function networks," *Neural Networks, IEEE Trans.* vol. 2. no.2, pp. 302–309, 1991.
- [13] Cortez, P., "Sensitivity analysis for time lag selection to forecast seasonal time series using neural networks and support vector machines," *In Proceedings of the IEEE International Joint Conference on Neural Networks*, Barcelona, Spain, pp. 3694–3701, 2010.
- [14] Crone, S. F., Kourentzes, N., "Feature selection for time series prediction a combined filter and wrapper approach for neural networks," *Neurocomputing*, vol. 73, pp. 1923–1936, 2010.
- [15] Golub, G. H., & Van Loan, C. F., *Matrix Computations*, Johns Hopkins, Baltimore, 1996.
- [16] González, J., Rojas, I. Ortega, J., Pomares, H., Fernández, F. J., & Díaz, A. F., "Multiobjective evolutic ary opi mization of the size, shape, and position parameters of radial basis function ne works for function approximation," *IEEE Tran. on Neural Networks*, vol. 14, no. 6, pp.1478-1495, 2003.
- [17] Ha pham, C., Dawson, C. W., & Brown, M. R., A review of genetic algorithms applied to training and basis function networks," *Neural Computing & Applications*, vol.13, no. 3, pp. 173–201. 2004.
- [18] Harigan, J. A., & Wong, M. A., "Algorithm AS 136: a K-means clustering algorithm," *Applied statistics*, vol. 28, no. 1, pp. 100–108. 1979.
- [19] Hassan, A., Abdullah, S., "Hybrid Radial Basis Function with Particle Swarm Optimisation Algorithm for Time Series Prediction Problems," series Advances in Intelligent Systems and Computing, vol. 287, pp. 227-238, 2014.
- [20] Makridakis, S., Wheelwright S., Hyndman R.J., Forecasting methods and applications. John Wiley & Sons, USA, 2008.
- [21] Mohammadi, R., Ghomi, S. F., & Zeinali, F., "A new hybrid evolutionary based RBF networks method for forecasting time series: a case study of forecasting emergency supply demand time series," *Engineering Applications of Artificial Intelligence*, vol. 36, pp. 204–214, 2014.
- [22] Niu, D., Lu, Y., Xu, X., Li, B., "Short-Term Power Load Point Prediction Based on the Sharp Degree and Chaotic RBF Neural Network," *Mathematical Problems in Engineering*, vol. 2015 pp. 1-8, 2015.
- [23] Nunn, I., White, T., "The application of antigenic search techniques to time series forecasting," *Proceedings of the 7th annual conference on Genetic and evolutionary computation. ACM*, Washington, DC, USA, pp. 353-360, 2005.
- [24] Peralta, J., Gutierrez, G., Sanchis, A., "Adann: automatic design of artificial neural networks" *In Proceedings of the 10th annual conference*

- companion on Genetic and evolutionary computation ACM, New York USA, pp. 1863-1870, 2008.
- [25] Pomares, H., Rojas, I., Awad, M., & Valenzuela, O., "An enhanced clustering function approximation technique for a radial basis function neural network," Mathematical and Computer Modeling, vol. 55, no.3, pp. 286-¬302, 2012.
- [26] Rivas, A. J. R., "Diseño y optimización de redes de funciones de base radial mediante técnicas bio-inspiradas," Phd Thesis. Preceding University of Granada. Spain, 2003.
- [27] Rivas, V. M., Merelo, J. J., Castillo, P. A., Arenas, M. G., Castellano, J. G., "Evolving RBF neural networks for time-series forecasting with EvRBF," *Information Sciences*, vol. 165, no. 3, pp. 207-220, 2004.
- [28] Rojas, I., Pomares, H., Gonzalez, J., Ros, E., Salmerón, M., Ortega, J., & Prieto, A., "A New Radial Basis Function Networks Structure: Application to time series prediction," *Proceedings of the IEEE-INNS-ENNS*, Italy. vol. 4. pp. 449-445, 2000.
- [29] Štěpnička, M., Dvořák, A., Pavliska, V., Vavříčková, L., "A linguistic approach to time series modelling with help of the F-transform," *Fuzzy Sets and Systems*, vol. 180, no. 1, pp. 164–184, 2011.
- [30] Widrow, B., Lehr, M., "30 years of adaptive neural networks: perceptron madaline and back-propagation," *Proceedings of the IEEE*, vol. 70, no. 9, pp. 1415–1442. 1990.
- [31] Wu, J., Long, J., Liu, M., "Evolving PBF ne ral networks for rainfall prediction using hyorid particle swarm optimization and genetic algorithm," *Neurocomputing*, vol. 148, pp. 136–142, 2015.
- [32] Zhang, G., Patuwo, B. E., Hu, M. Y., "Forecasting with arth cia neural networks: the state of the art", *Incrnational journal of forecasting*, vol. 14, vo. 7, pp. 35–62, 1998.
- [33] Zhang, G.P., "Ting series forecasting using a hybrid ARIN A and neural network model," *Neurocomputing*, vol. 50, pp.159-175, 2003.
- [34] Zhangang, Y., Yanbo, C., Cheng, K. E., "Genetic algorithm-based RBF neural network load forecasting model," *IEEE Power Engineering Society General Meeting*, Tampa, FL, pp.1-6, 2007.



Mohammed Awad received the B.S. Degree in Industrial Automation Engineering from Palestine Polytechnic University in 2000, and advanced diploma and Ph.D. degrees in Computer Engineering from the Granada University Spain. From 2005 to 2006, he was a contract Researcher

at Granada University. Since Feb. 2006, he has been an Assistant Professor in Computer Engineering Department, College of Engineering and Information Technology at Arab American University. At 2010 he has been an associate Professor in Computer Engineering. He worked for more than 9 years at the Arab American University in academic Position, in parallel with various Academic administrative positions. (Departments Chairman and Dean Assistant, and Dean of Scientific Research/Editor-In-Chief, Journal of AAUJ). Though the research and educational experience, he has a veloped strong research record. His research interests include: Artificial Intelligence, Neural Networks Function Approximation of Complex Systems, Clustering Algorithms, Input Variable Selection, Fuzzy Expert Systems and Genetic Algorithms.